Natural Stone



ARCHITECTURAL

Endless Possibilities on Every Pallet!"





CONTENTS

Core Products		Standing Broken	17-1
Bluestone Select	1		
Variegated Bluestone	2	Dimensional Flagstone	
Dutch Mountain	3	& Pavers	19-2
Lilac	4	Belgian Block	
PA Fieldstone	5	Pavers	21-2
White Mountain	6		
West Mountain	7-8	Wall Stone	23-2
Bagged & Bulk Stone, Sand & Gravel	9-10	Building Stone	27.2
		Veneer	2/-3
Boulders	_11-12	Treads	33-3
Garden Path		Pier Caps	3
Steppers	13-14		
Steps	15-16	Glossary	3




Endless Possibilities on Every Pallet!"

Landscaping
Walls
Buildings/Bridges
Walkways
Ponds

Bluestone





Bluestone Select is the purest bluestone product line available. Light to medium blues hand-selected to ensure consistent color with negligible variations.

Available In:

Pavers

Pier Caps

Standing Broken

Steps

Treads

Wall Stone



Core Products
Bluestone Select



Variegated Bluestone

Variegated Bluestone is a natural Pennsylvanian bluestone with light to medium blues highlighted with brown to tan striations.

Available In:

Boulders

Dimensional Flagstone

Garden Path Steppers

Pavers

Pier Caps

Standing Broken

Steps

Treads

Wall Stone



Dutch Mountain Dutch Mountain is characterized by its green sandstone texture rippled with brownish red patches. Don't be surprised to find grays and soft blues beautifully blended as well. Available In: Building Stone Veneer Boulders Treads Dimensional Flagstone Garden Path Steppers **Pavers** Standing Broken

Dimensional Flagstone (Pattern

LILAC





Garden Path Steppers

Pier Cap

Lilac offers up unique shades of burgundies, purples and reds. A wonderful mix that will make the ordinary into extraordinary.

Available In:

Dimensional Flagstone Standing Broken

Garden Path Steppers Steps
Pavers Treads
Pier Caps Wall Stone



Standing Broken



Treads

Core Products Lilac

Steps Treads

Wall Stone

PA FIELDSTONE



Available In:

Boulders

Building Stone Veneer

Garden Path Steppers

Wall Stone

Pennsylvania Fieldstone is a naturally weathered sandstone containing shades of grays, browns, reds, greens and plums. A perfect choice for a rustic, Old World look.



White Mountain







River Stone **Available In: Screenings, 3/8, 3/4, 11/4 & 2"**





Candy Cane Sizes:

















Sand (shown: All Purpose)

All Purpose, White, Play & Concrete Sands





Kody Mountain



Variegated Bluestone



Granite

Boulders are offered in various sizes and natural shapes, providing infinite application possibilities. Natural barriers, water applications, and accents are just a few.

Sizes: (approx.) Small 8-12" Medium 12-24" Large 24"+

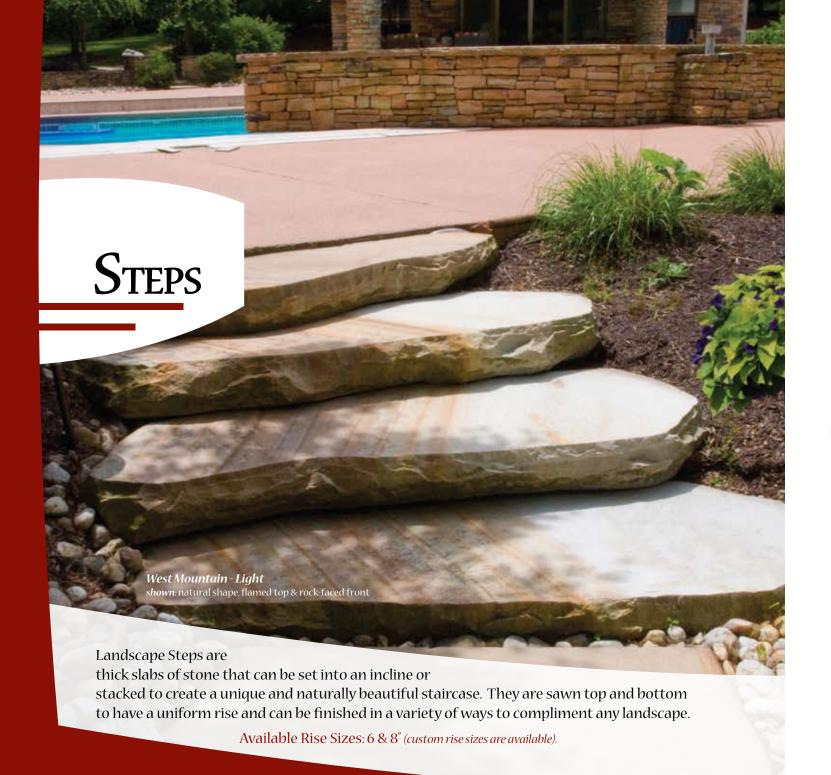
PA Fieldstone

11

Candy Cane

12







Lilac shown: sawn all sides, flamed top & rock-faced front





Dutch Mountain shown: natural edges, flamed top & rock-faced front



White Mountain shown: sawn all sides, rock-faced front & flamed top




Bedrock shown: guillotine cut ends, sawn front & flamed top

Finishing Options: for descriptions please see page 36.

Flamed Top Guillotine Cut Natural Cleft Natural Shape Rock-faced

Sawn
















shown: natural cleft top

White Mountain shown: natural cleft top


Dutch Mountain

shown: sawn, flamed top



18

DIMENSIONAL FLAGSTONE PAVERS



A Committee of the Comm

Dimensional Flagstone is a perfect choice for your patio or walkway, much like Standing Broken, but they give your project more uniformity, while retaining the natural colors and textures of the stones. Mix together different sizes to create a custom random pattern.

Pavers are the same, only thicker for load bearing applications, such as driveways, and they are available tumbled.

Available Sizes: 12 x 12" & up (6" increments up to 36") Flagstone Thickness: 1" and/or 1 ½" Pavers Thickness: 3"

Finishing Options:

for descriptions please see page 36.

Flamed Top

Natural Cleft Top


Tumbled*



West Mountain - Light shown: dimensional flagstone, flamed top



Bluestone Select shown: dimensional flagstone, natural cleft




Lilac shown: dimensional flagstone, natural cleft





Dutch Mountain shown: pavers, tumbled



White Mountain shown: dimensional flagstone, flamed top

Belgian Block Pavers

Available Sizes: (LxWxH)

Cubes - 4 x 4 x 4" Regular - 9 x 4½ x 4½" Jumbo - 10½ x 7½ x 4" Belgian Block Pavers are steeped in a rich historic tradition of paving Old World streets and alleyways. Setts, as they are also known, are wonderful as pavers, and also serve as purposeful and interesting edging for walkways, planters and gardens to name a few.



Gray - shown: regular




Pink



Black



Tan



Wall Stone

Wall stone is dry/wet stackable stone palletized according to rise ranges. Natural stone walls add a wonderful aesthetic to any landscape and can serve as retaining walls. However you employ our wall stone; one things for sure, you will not be disappointed.

Typical rise ranges are 1-3" and 4-6" on natural cleft with random depths and widths approximately ranged 6-12".

Check with your salesperson for options and availability.

Finishing Options:* for descriptions please see page 36.

Guillotine Cut

Sawn & Tumbled



Variegated Bluestone shown: natural ends, 4-6' rise



Lilac shown: natural ends, 1-3" rise



Dutch Mountain shown: sawn & tumbled, 6" rise



Bluestone Select shown: sawn & tumbled, 2" rise



*Not available on all products.





West Mountain - Light shown: guillotine cut, 4-6" rise



Variegated Bluestone shown:sawn & tumbled, 2' rise





West Mountain - Light shown: guillotine cut, 4-6' rise

PA Fieldstone shown: natural ends, 1-4" rise



Building Stone Veneer

Finishing Options:* for descriptions please see page 36.

Guillotine Cut
Sawn Top & Bottom


Building Stone Veneer is palletized wall stone that is hand tooled to a 4-6" bed depth, so it is ready to build. Walls, homes, pool houses and much more made easy.

Rises are typically random and will range from 2-8", but can be sawn or guillotine cut to a specific rise upon request.

Check with your salesperson for options and availability.


*Not available on all products.

Building Stoi Vene



BUILDING STONE VENEER __ (CONT.)





Variegated Bluestone & Lilac Blend shown: sawn top & bottom, 2' rise



Plum Fieldstone





TREADS

Treads are stone slabs, that make excellent coping for steps or caps for walls. They come in a variety of stone choices, so you can choose to match your existing stone, or find a nice contrasting color.

Sawn 5 or 6 sides, treads lengths range 24-48" and are cut in 6" variances, widths range from 12-24" and thicknesses are 1½ or 2".*

Check with your salesperson for options and availability.

*Custom sizes are available.

Finishing Options: for descriptions please see page 36.

Bull Nose

Flamed Top

Natural Cleft

Rock-faced

Sawn








Dutch Mountain shown: natural cleft, 2" rise



Lilac shown: rock-faced, flamed top 2" rise





Bluestone Select shown: flamed top, 2" thickness



Pier Caps are square stone slabs, sawn all sides to exact dimensions and can be finished in a variety of ways to complete your pillar.

Pier caps are available in a range of sizes starting at 18 x 18" and up to 36 x 36" in 6" increments. Thicknesses can be 2-4".

Finishing Options: for descriptions please see page 36.

Bull Nose

Flamed

Natural Cleft

Rock-faced

Sawn



Bluestone Select shown: flamed top, 2" thickness

35

GLOSSARY




Bull Nosed

Front faces are saw cut to have a smooth and round finish.




Flamed

Sides, fronts and/or tops are heated with an open flame to remove saw marks and give a slight texture. Can also bring out color in certain material.



Guillotine Cut

Edges (left, right or front) are snapped for a roughly ashlar finish with semi-consistent dimensions.




Natural Cleft

Tops, sides, fronts and/or bottoms are left naturally textured and cleft.




Natural Shape

Stone is left to retain its natural shape, varying dimensions.



Rock-faced

Front fascias (risers) are hand-chiseled, to add additional texture.



Sawn

Edges (top, bottom, left, right and/or front) are sawn to exact dimensions.



Tumbled

Stones are machine tumbled to create softer, weathered edges which give Old World appearance.

A Note About Natural Stone:

Natural stone is a hard substance formed of mineral matter by nature. Due to this fact, variations in color, texture, cleft and size will occur. Samples, photos, brochures and digital images are taken to represent our products as accurately as possible, but may slightly differ from the stone that you actually receive.

